
BACK OF THE YARDS HS

MY VOICE, MY SCHOOL Parent/Guardian Survey 2019 Report

HOW TO READ THIS REPORT



MEASURE SCORES

 Scores are calculated by aggregating the response items in that measure, giving more weight to those reponse items that are harder to agree with.

• Because schools are compared to other schools in the district, performance may be labeled "weak" despite

SCORE SCALE

80-100 VERY STRONG STRONG NEUTRAL 20-39 WEAK

0-19 VERY WEAK

49 27 6 14 4

having a majority of positive responses to individual items.

RESPONSE RATE

My School's Response Rate

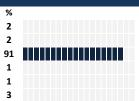
30%

- Results not reported for schools with a response rate less than 25%.
- · Response rate estimated by dividing the school's April 2019 enrollment by total number of children parents report having at the school.

SURVEYED PARENT RACE

WHITE AFRICAN AMERICAN/BLACK LATIN X ASIAN

MULTIRACIAL OTHER/NOT SPECIFIED



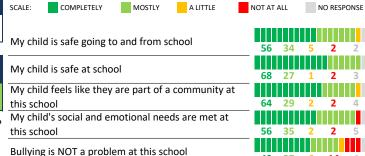
SCHOOL RECOMMENDATION

How likely are parents to recommend this school, on a scale of 1 to 10?

My School's Average Score

SCHOOL SAFETY

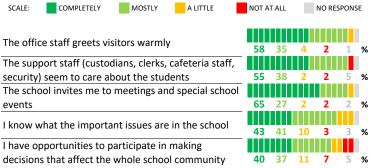
How much do you agree with the following statements about your child's school?



SCHOOL COMMUNITY

My School's Score	63	STRONG
-------------------	----	--------

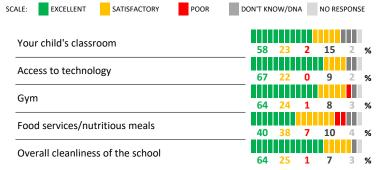
How much do you agree with the following statements about your child's school?





VERY STRONG 80 My School's Score

How would you rate the quality of the following facilities at your school?



PARENT-TEACHER PARTNERSHIP

My School's Score	69	STRONG
-------------------	----	--------

How much do you agree with the following statements about your child's

teacher ? SCALE: COMPLETELY MOSTLY A LITTLE	NOT AT ALL NO RESPONSE
The teacher(s) respects me	
I am comfortable sharing my concerns with this	75 20 1 2 2
teacher(s)	69 24 2 1 3
My child will be more successful as an adult because of this teacher(s)	64 28 2 2 5
The teacher(s) lets me know what they are working	%
on in class	51 30 9 4 6
The teacher(s) contacts me personally to discuss my child (strengths, weaknesses, etc.)	42 29 11 12 4
The teacher(s) provides suggestions for how to	42 29 11 13 %
support my child in school	52 32 8 6 2

Network - ISP

ADDITIONAL ITEMS

How much do you agree with the following statements?

		-	_		
SCALE:	COMPLETELY	MOSTLY	A LITTLE	NOT AT ALL	NO RESPO
The so	chool's policies a	nd programs	reflect the		
diversity of the families in the community		47 43	4 3		
Stude	nts and parents	are treated f	airly regardles	SS S	
of soc	ial or cultural ba	ckground		68 2 6	3 0
There	are many differ	ent ways I ca	n be involved		
with t	he school			55 31	7 4



School ID - 610563